

BDAVEHBPF MADISON WHITE FL HEADBOARD PANEL BED

Thank you for purchasing this quality product. Be sure to check all packing materials carefully for small parts, which may have come loose inside the carton during shipment. Identify and count all parts and compare with the HARDWARE LIST below.

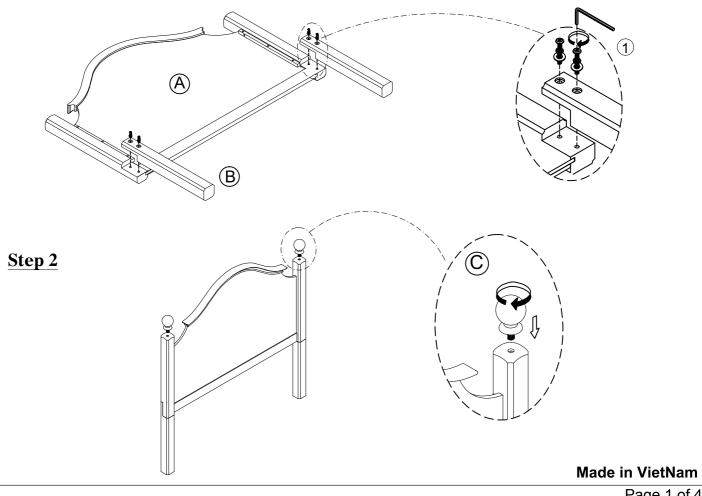
Caution : Please read instructions thoroughly before unpacking assembly parts.

- 1. We recommend that you should assemble this product with the assistance of another person; this will make assembly easier, and will help to eliminate damage to the product or injury to persons during assembly.
- 2. Please do not over tighten screws or bolts until the assembly is completed.
- 3. Please put all parts on a non abrasive floor before assembly, and follow the assembly steps to assemble your newly purchased product correctly and efficiently.

NO.	PARTS LIST		Q'TY
A	\square	Headboard	1
В		Post Legs	2
С		Finials	2

NO.	HARDWARE LIST		
1	0 *00 *	Ø5/16" x 50 Flat washer Ø9" x Ø19 x 1.5 Spring washer Ø9" x Ø13 x 1.5	4
		Allen wrench 4mm	1

Step 1





BDAVEFBPF MADISON WHITE FL FOOTBOARD PANEL BED

Thank you for purchasing this quality product. Be sure to check all packing materials carefully for small parts, which may have come loose inside the carton during shipment. Identify and count all parts and compare with the HARDWARE LIST below.

Caution : Please read instructions thoroughly before unpacking assembly parts.

- 1. We recommend that you should assemble this product with the assistance of another person; this will make assembly easier, and will help to eliminate damage to the product or injury to persons during assembly.
- 2. Please do not over tighten screws or bolts until the assembly is completed.
- 3. Please put all parts on a non abrasive floor before assembly, and follow the assembly steps to assemble your newly purchased product correctly and efficiently.

NO.	ŀ	PARTS LIST	Q'TY	NO		HARDWARE LIST	Q
D		Footboard	1	2	Gumme	Slat Screw Ø4 x 25	
E		Bun Feet	2	TO	LS REQU	IRED (NOT PROVIDED)	I
С		Finials	2	PHI	LLIPS SCF	REWDRIVER -	
F		Slat Roll	1 Set				
G		Support Legs	3		~	\tilde{E}	
Ste	p 4	0					



BDAVEHBPF MADISON WHITE FL HEADBOARD PANEL BED BDAVEFBPF MADISON WHITE FL FOOTBOARD PANEL BED BDAVERSSFT MADISON WHITE TW/FL SINGLE RAIL STR BDAVERSFT MADISON WHITE TW/FL SINGLE RAIL PNL

Thank you for purchasing this quality product. Be sure to check all packing materials carefully for small parts, which may have come loose inside the carton during shipment. Identify and count all parts and compare with the HARDWARE LIST below.

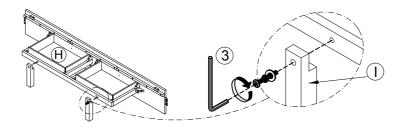
Caution : Please read instructions thoroughly before unpacking assembly parts.

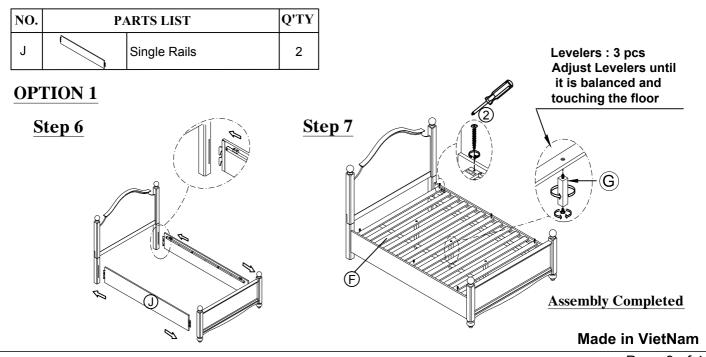
- 1. We recommend that you should assemble this product with the assistance of another person; this will make assembly easier, and will help to eliminate damage to the product or injury to persons during assembly.
- 2. Please do not over tighten screws or bolts until the assembly is completed.
- 3. Please put all parts on a non abrasive floor before assembly, and follow the assembly steps to assemble your newly purchased product correctly and efficiently.

NO.	PARTS LIST		
н	N	Storage Rail	1
I	4	Support Legs	2

NO.	HARDWARE LIST		
3	9 -99) -	Ø5/16" x 40 Flat washer Ø9" x Ø19 x 1.5 Spring washer Ø9" x Ø13 x 1.5	2
		Allen wrench 4mm	1

Step 5 (For Option 2 and 3 only)







BDAVEHBPF MADISON WHITE FL HEADBOARD PANEL BED BDAVEFBPF MADISON WHITE FL FOOTBOARD PANEL BED BDAVERSSFT MADISON WHITE TW/FL SINGLE RAIL STR BDAVERSFT MADISON WHITE TW/FL SINGLE RAIL PNL

NO.	PARTS LIST		Q'TY
н		Storage Rail	1
J	\int	Single Rail	1

OPTION 2

