

# **Assembly Instructions**

ITEM NO: 9237BE-1 MODULAR ACCENT CHAIR



Pillows, Leg & hardware are stored in the bottom of the seat, please take out for assembly.

Note: Do not use power tools for assembly. Power tools increase the risk of over tightening which lead to spliting or cracking the wood.

#### **PARTS LIST**

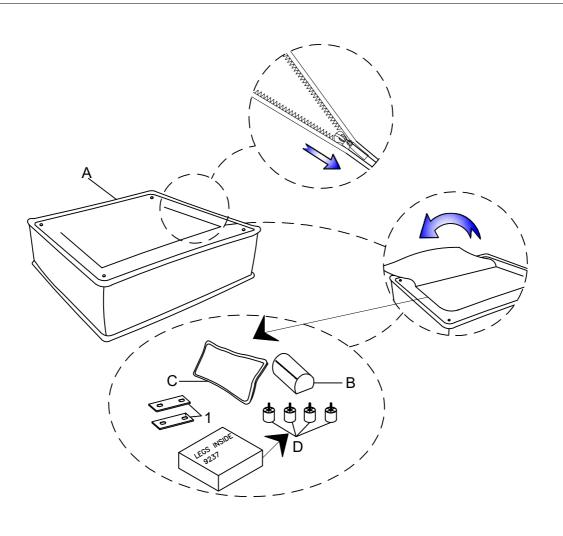
NO	DRAWING	QTY	DESCRIPTION
A		1 PC	Seat
В		1 PC	Round Pillow 23"*8 1/4"*7 1/2"
С		1 PC	Square Pillow 32"*19"*7 1/2"
D		4 PCS	Legs 2"*2"*2"

#### HARDWARE LIST

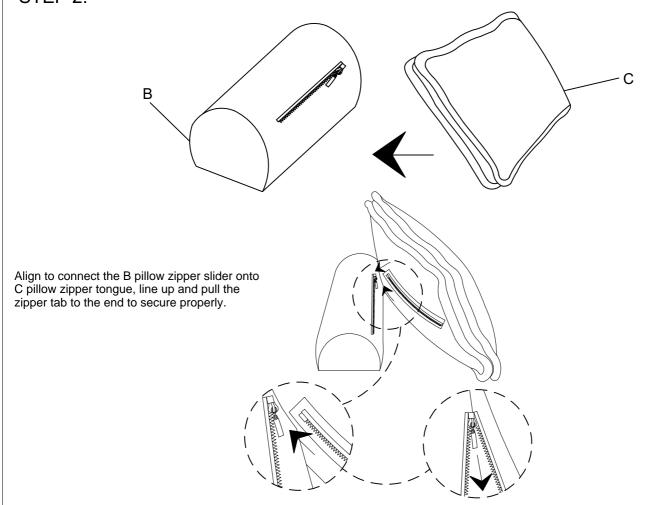
NO	DRAWING	QTY	DESCRIPTION
1	0	2 PCS	Metal Connector

MADE IN VIETNAM Page: 1/3

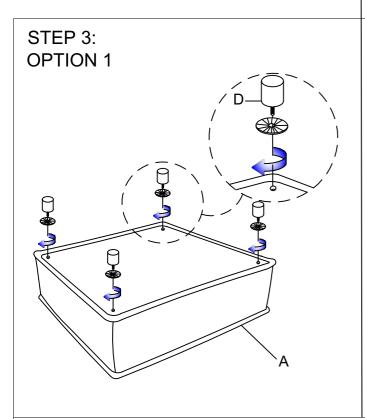
### STEP 1:

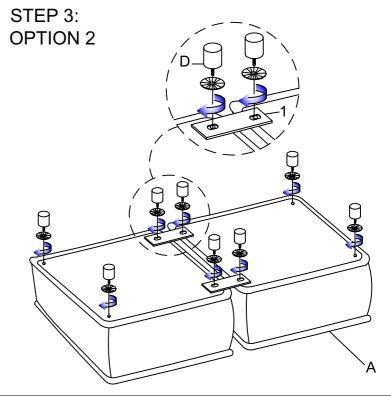


### STEP 2:



MADE IN VIETNAM Page: 2/3





STEP 4: Completed.



## Care Instruction for Boucle Furniture:

In order to maintain the original appearance of your Boucle Furniture, please follow below simple care procedures:

- Avoid exposing furniture directly to sunlight or heating and air conditioning outlets. Sunlight and or exposure to heating and air conditioning outlets will fade/damage Boucle.
- Vacuum or wipe with a soft cloth to remove dust.



For items use on wooden floor, hard surfaces or carpets, it is recommended to Install protective pads under all legs and supports to avoid/prevent from damages/scratches and discoloration.

MADE IN VIETNAM Page: 3/3