HOMFLEGANCE

Assembly Instructions

ITEM NO: 9238GY-3CL CONVERTIBLE STUDIO SOFA WITH PULL-OUT BED



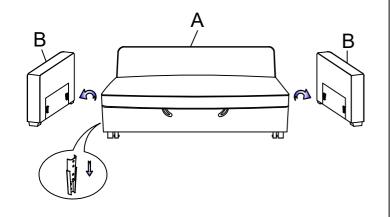
Arms and pillows are stored in the box, please take out them for assembly.

Note: Do not use power tools for assembly. Power tools increase the risk of over tightening which lead to spliting or cracking the wood.

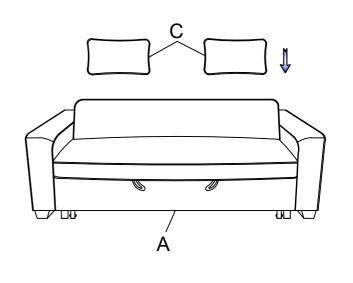
PARTS LIST

NO	DRAWING	QTY	DESCRIPTION
А		1 PC	Seat
В		2 PCS	Arm
С		2 PCS	Pillows 23* 14 1/2* 6 1/2



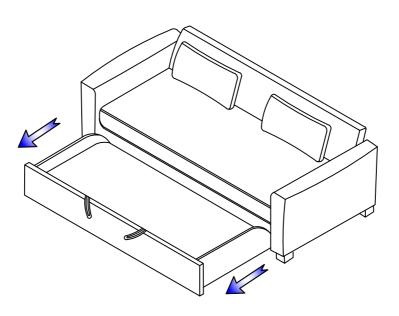


STEP 2:

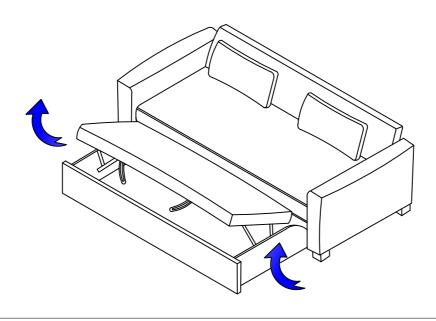


MADE IN VIETNAM Page: 1/3



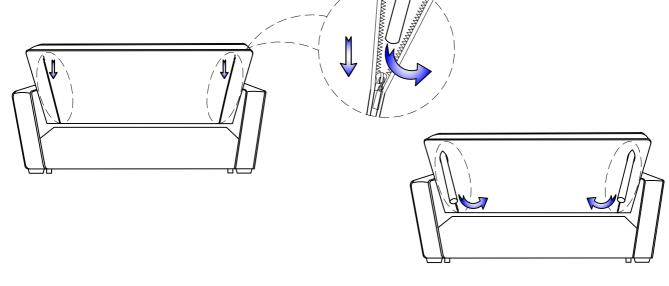


STEP 3.2:



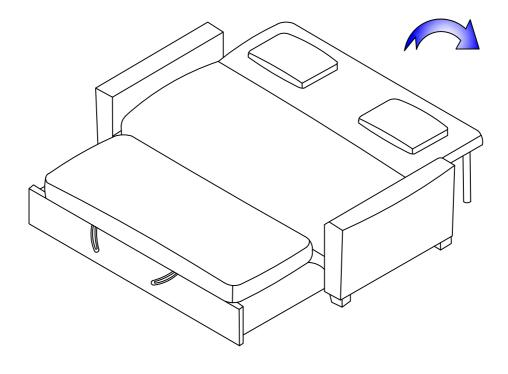


Unzip the back rest, unfold and take out the legs to use as a bed.




MADE IN VIETNAM Page: 2/3

STEP 3.4:



STEP 4: Completed.



Care Instruction for Textured Furniture:

In order to maintain the original appearance of your Textured Furniture, please follow below simple care procedures:

- Avoid exposing furniture directly to sunlight or heating and air conditioning outlets. Sunlight and or exposure to heating and air conditioning outlets will fade/damage Textured.
- Vacuum or wipe with a soft cloth to remove dust.



For items use on wooden floor, hard surfaces or carpets, it is recommended to Install protective pads under all legs and supports to avoid/prevent from damages/scratches and discoloration.

MADE IN VIETNAM Page: 3/3