

# ASSEMBLY INSTRUCTIONS COASTER FINE FURNITURE



Fine Furniture for every stage of life

724318 Coffee Table

## ITEM: 724318

#### **ASSEMBLY INSTRUCTIONS**



#### **ASSEMBLY TIPS:**

- 1. Remove hardware from box and sort by size.
- 2. Please check to see that all hardware and parts are present prior to start of assembly.
- 3. Please follow attached instructions in the same sequence as numbered to assure fast & easy assembly.



#### **WARNING!**

- 1. Don't attempt to repair or modify parts that are broken or defective. Please contact the store immediately.
- 2. This product is for home use only and not intended for commercial establishments.



ASSEMBLY TIME

15 MINUTES

### PARTS IDENTIFICATION

A TOP



1PC

B LEG FRAME



2PCS

## HARDWARE IDENTIFICATION

1 BOLT (M8 x 25mm - BLK) 4PCS

2 FLAT WASHER
(M10 x 16mm - BLK) 4PCS

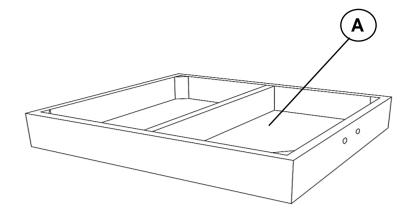
3 ALLEN WRENCH (5mm - BLK)

# ITEM: **724318**

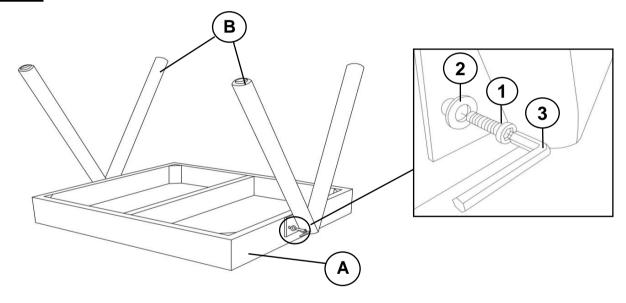


# ASSEMBLY INSTRUCTIONS

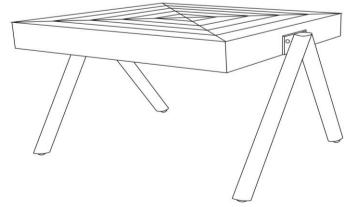




## STEP 2



# STEP 3 COMPLETE

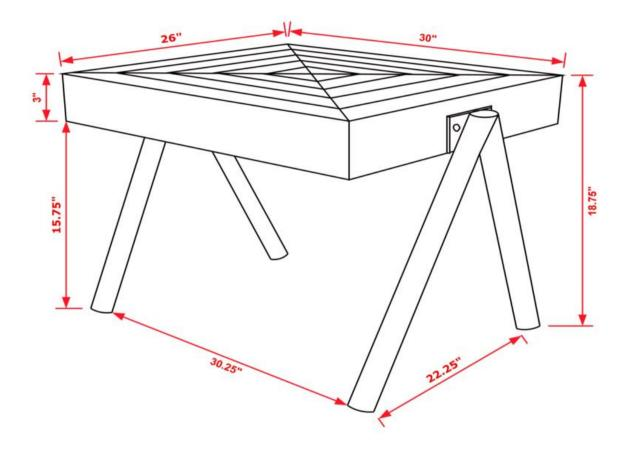


COASTERFURNITURE.COM

PAGE 3 OF 3

ITEM:**724318** 





Note: Dimension tolerance ±5%