


### ASSEMBLY INSTRUCTIONS

AUSTEN - DINING CHAIR W/UPH SEAT

### ITEM NO : D2101-227-F SKU: 318063



PART	SKU#	IMAGE	DESCRIPTION	QTY
A	318063-A-B (BLACK)		Chair Back	1
B	318063-B-B (BLACK)		Chair cushion	1
C	318063-C-B (BLACK)	00	Chair Leg	2

# Hardware List of Dining Chair W / Uph Seat

PART	SKU#	IMAGE	DESCRIPTION	QTY
	318063-1(4)	()))))))))))))))))))))))))))))))))))))	Bolts M4*Ø1/4*80mm	4
2	318063-2(4)	()))))))))))))))))))))))))))))))))))))	Bolts M4*Ø1/4*60mm	4
3	318063-3(2)	(I) III IIII	Bolts M4*Ø1/4*38mm	2
4	318063-4(1)		Allen key M4	1

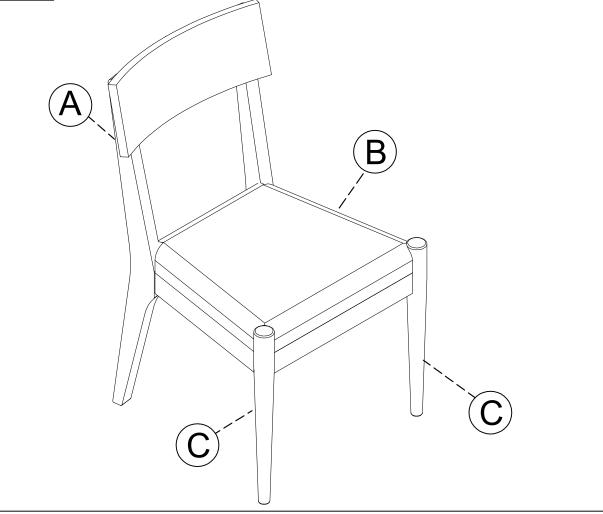
Note: Screwdriver will be prepared by yourshelf.

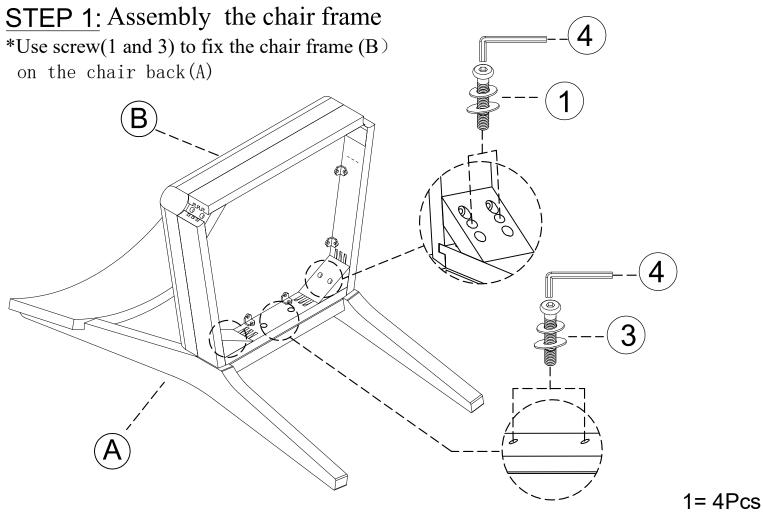
#### THE HARDWARE IS LOCATED IN THE PACKING ITEM NOTE: MUST TIGHTEN SCREWS PERIODIACLLY. WITH USE SCREW MAY ENCOME LOOSE CHECK TIGHTNESS OF ALL SCREWS EVERY 6-8 WEEKS.

### **CLEANING INSTRUCTIONS:**

After assembly, clean and polish the completed parts if necessary with soft cloth and industrial recognized furniture polish.

## **DETAIL VIEW**

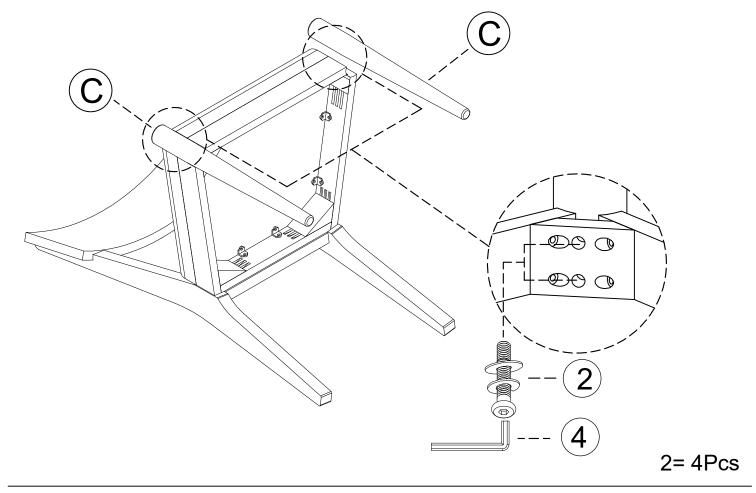


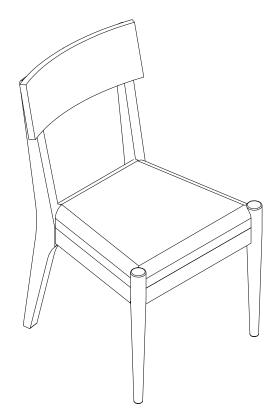


3

STEP 2: Assembly of the forefoot

\*Assemble the legs(C) to chair frame(B) via the screw(2)





That's it ! You've finished assembling your item. Thank you!