

ASSEMBLY INSTRUCTIONS COASTER FINE FURNITURE



Fine Furniture for every stage of life

102061 <u>Dining Table</u>

REVISION 0: 10/06/2017 REVISION 1: 03/16/2020



ASSEMBLY INSTRUCTIONS

ASSEMBLY TIPS:

- 1. Remove hardware from box and sort by size.
- 2. Please check to see that all hardware and parts are present prior to start of assembly.
- 3. Please follow attached instructions in the same sequence as numbered to assure fast & easy assembly.

WARNING!



- 1. Don't attempt to repair or modify parts that are broken or defective. Please contact the store immediately.
- 2. This product is for home use only and not intended for commercial establishments.



ASSEMBLY TIME

15 MINUTES

PARTS IDENTIFICATION

AV	ТОР	1PC
BV	MOUNTING PLATE	1PC
cv	BASE	1PC
DV	SHORT SIDE PANEL	2PCS
EV	LONG SIDE PANEL	2PCS

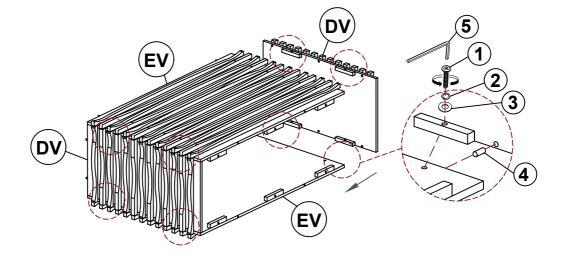
HARDWARE IDENTIFICATION

1	BOLT (Ø1/4" x 1-1/4" - RBW)		26PCS
2	LOCK WASHER (Ø1/4" - RBW)		26PCS
3	FLAT WASHER (Ø1/4" - RBW)	0	26PCS
4	WOOD DOWEL (Ø8x30MM - RBW)		20PCS
5	ALLEN WRENCH (4MM - RBW)		1PC

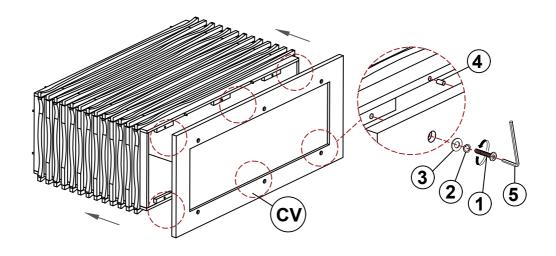


ASSEMBLY INSTRUCTIONS

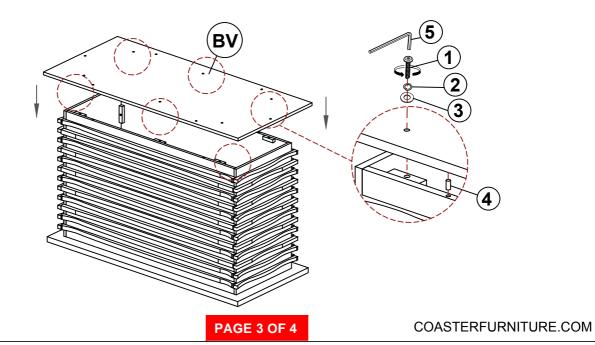
STEP 1



STEP 2



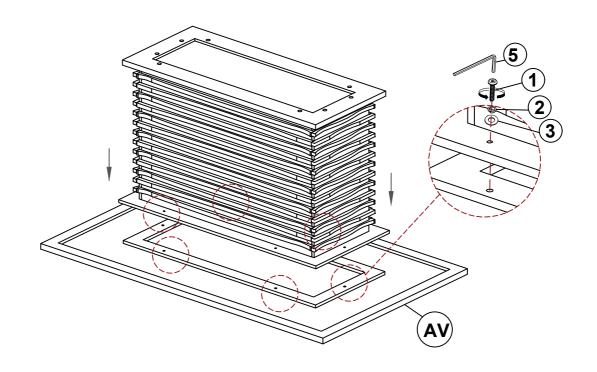
STEP 3



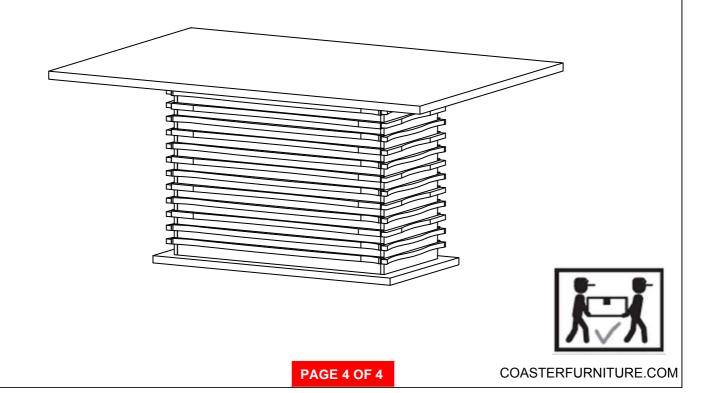


ASSEMBLY INSTRUCTIONS

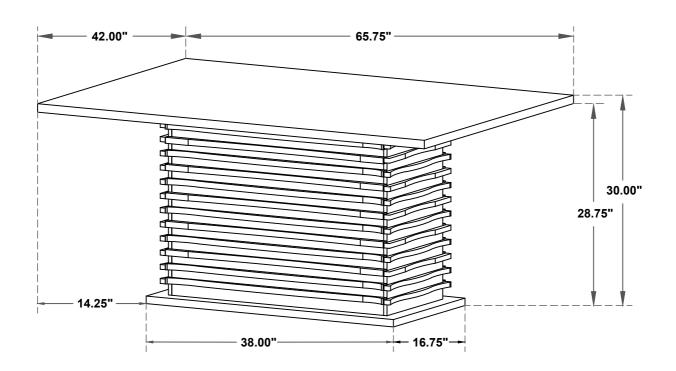
STEP 4



STEP 5 COMPLETE







Note: Dimension tolerance ±5%