


ASSEMBLY INSTRUCTIONS COASTER FINE FURNITURE



Fine Furniture for every stage of life

100771 *Dining Table*

REVISION 0: 01/10/2006 REVISION 1: 02/20/2012 REVISION 2: 11/19/2020

ITEM: 100771



ASSEMBLY INSTRUCTIONS

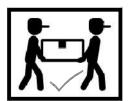
ASSEMBLY TIPS:

- 1. Remove hardware from box and sort by size.
- 2. Please check to see that all hardware and parts are present prior to start of assembly.
- 3. Please follow attached instructions in the same sequence as numbered to assure fast & easy assembly.



WARNING!

- 1. Don't attempt to repair or modify parts that are broken or defective. Please contact the store immediately.
- 2. This product is for home use only and not intended for commercial establishments.



ASSEMBLY TIME



PARTS IDENTIFICATION

A TOP 1PC

B LEG 4PCS

HARDWARE IDENTIFICATION

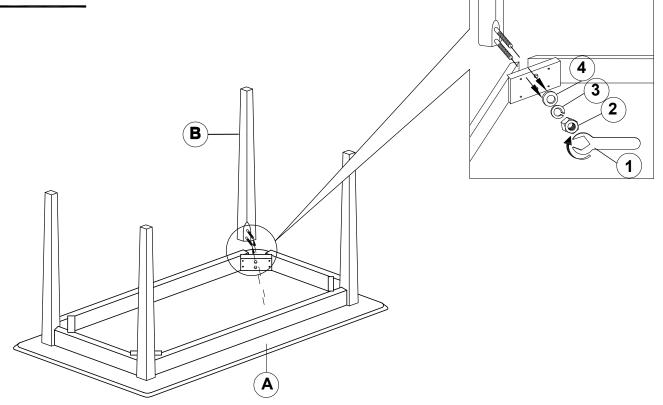
1	WRENCH (12.8MM - RBW)	1PC
2	HEX NUT (5/16" - RBW)	8PCS
3	LOCK WASHER (5/16" - RBW)	8PCS
4	FLAT WASHER	8PCS

ITEM: 100771




ASSEMBLY INSTRUCTIONS

STEP 1



STEP 2 COMPLETE

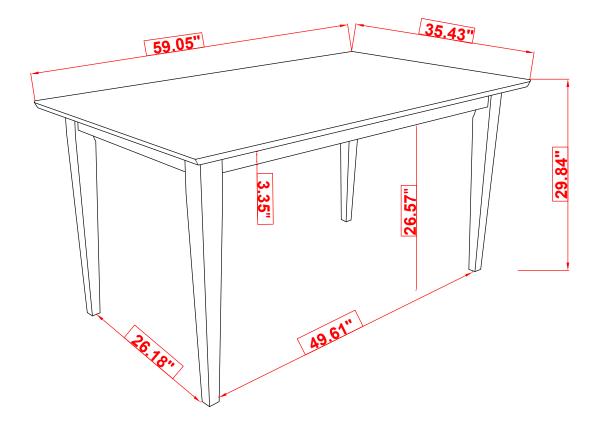




COASTERFURNITURE.COM

ITEM: 100771





Note: Dimension tolerance ±5%

COASTERFURNITURE.COM