

ASSEMBLY INSTRUCTIONS COASTER FINE FURNITURE



Fine Furniture for every stage of life



REVISION 0: 01/28/2011 REVISION 1: 10/24/2011 REVISION 2: 07/06/2012 REVISION 3: 03/06/2015 REVISION 4: 11/13/2020

PAGE 1 OF 9

COASTERFURNITURE.COM

ITEM : 130004



WARNING !



ASSEMBLY TIPS :

- 1. Remove hardware from box and sort by size.
- 2. Please check to see that all hardware and parts are present prior to start of assembly.
- 3. Please follow attached instructions in the same sequence as numbered to assure fast & easy assembly.



1. Don't attempt to repair or modify parts that are broken or defective.Please contact the store immediately.

2. This product is for home use only and not intended for commercial establishments.



ASSEMBLY TIME

45 MINUTES

PARTS IDENTIFICATION

Α	LEFT CHAIR LEG (MARK WITH '1')	4PCS
В	RIGHT CHAIR LEG (MARK WITH '2')	4PCS
С	SEAT CUSHION WITH FRAME	2PCS
D	LONG STRETCHER	4PCS
Е	SHORT STRETCHER	4PCS
F	TABLE TOP	1PC
G	TABLE LEG FRAME	2PCS
н	TRESTLE BAR	1PC

PAGE 2 OF 9

ITEM : 130004

ASSEMBLY INSTRUCTIONS



ASSEMBLY TIPS :

- 1. Remove hardware from box and sort by size.
- 2. Please check to see that all hardware and parts are present prior to start of assembly.
- 3. Please follow attached instructions in the same sequence as numbered to assure fast & easy assembly.

WARNING !

1. Don't attempt to repair or modify parts that are broken or defective.Please contact the store immediately.

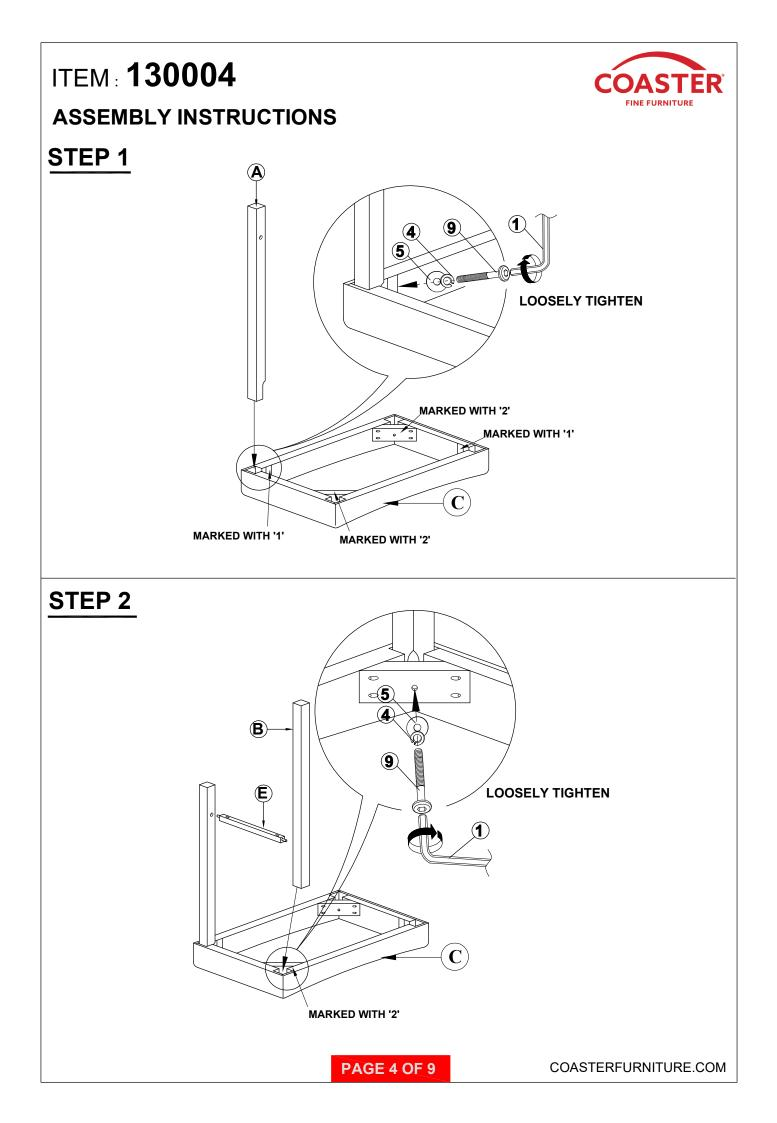
2. This product is for home use only and not intended for commercial establishments.

HARDWARE IDENTIFICATION

1	ALLEN WRENCH (M4 x 63MM - BLK)		1PC
2	LONG BOLT (M6 x 60mm - RBW)		6PCS
3	BARREL NUT (M6 x 9.5 x 14mm)		6PCS
4	LOCK WASHER (1/4" - BLK)		8PCS
5	FLAT WASHER (5/16" - RBW)	\bigcirc	8PCS
6	WOOD PLUG (Ø14.5 x9MM)	\bigcirc	6PCS
7	PAN HEAD SCREW (#8 X 1 1/2" - BLK)		16PCS
8	WOOD DOWEL (M8 x 30mm)		12PCS
9	SHORT BOLT (M6 x 50mm - RBW)		8PCS

NOTE :

Phillips head screw driver is required in the assembly process. However, manufacturer does not provide this item.

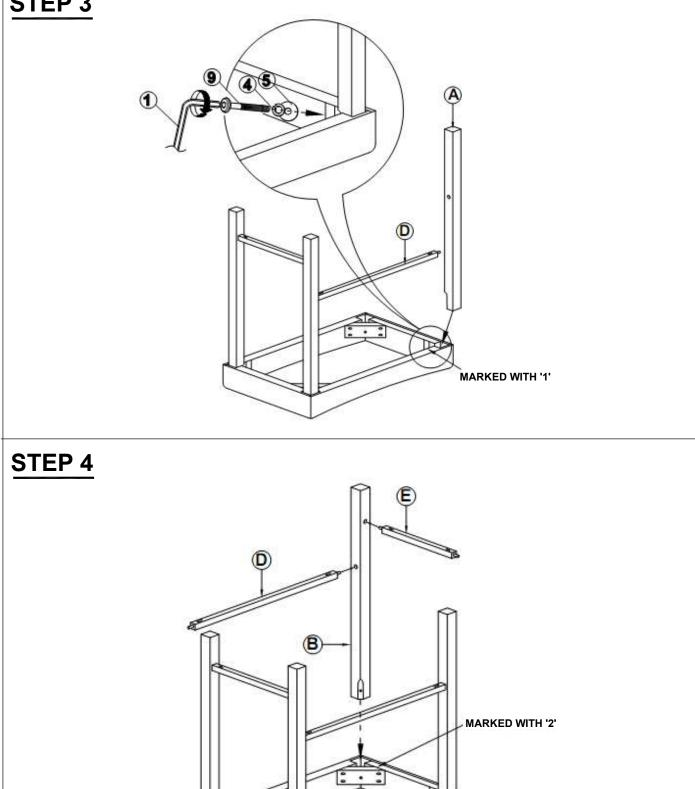


ITEM: 130004

ASSEMBLY INSTRUCTIONS



STEP 3



PAGE 5 OF 9

COASTERFURNITURE.COM

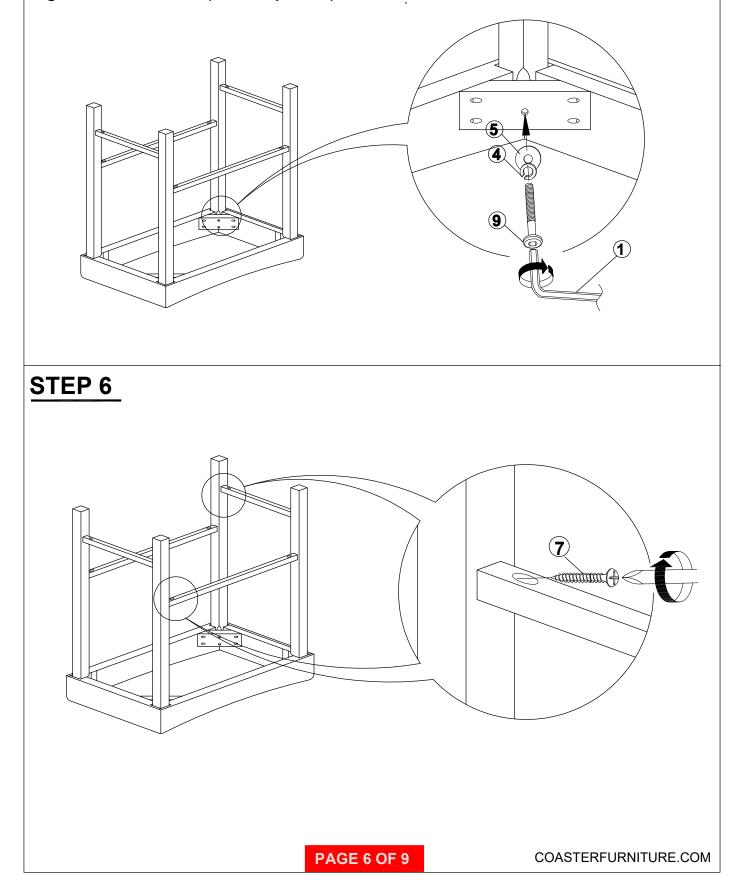
ITEM: 130004

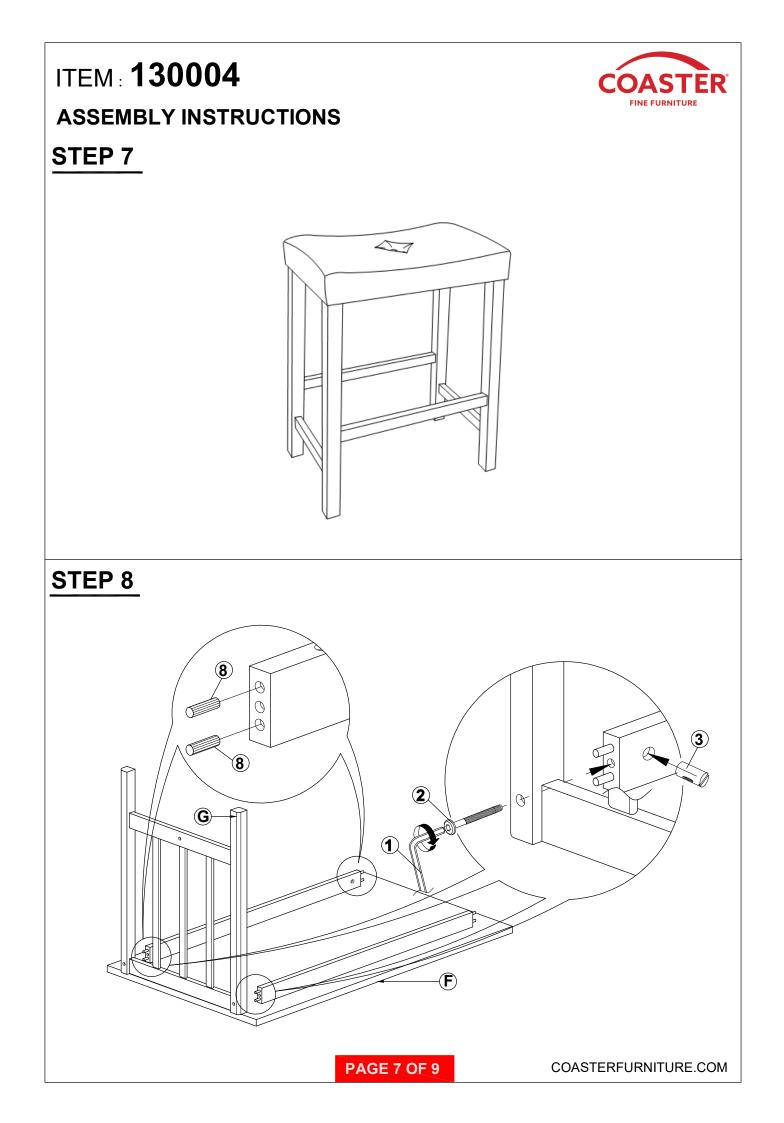


ASSEMBLY INSTRUCTIONS

STEP 5

Tighten all short bolts (from step 1 to 4) with Allen wrench





$\mathsf{ITEM}: \textbf{130004}$

ASSEMBLY INSTRUCTIONS



STEP 9

