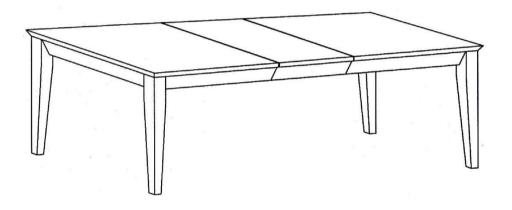


# ASSEMBLY INSTRUCTIONS COASTER FINE FURNITURE



Fine Furniture for every stage of life

# 101561 *Dining Table*

REVISION 0 : 10/25/2009 REVISION 1 : 02/15/2012 REVISION 2 ; 08/13/2018 REVISION 3 : 06/27/2019

## ITEM: 101561



#### **ASSEMBLY INSTRUCTIONS**

#### **ASSEMBLY TIPS:**

- 1. Remove hardware from box and sort by size.
- 2. Please check to see that all hardware and parts are present prior to start of assembly.
- 3. Please follow attached instructions in the same sequence as numbered to assure fast & easy assembly.



#### **WARNING!**

- 1. Don't attempt to repair or modify parts that are broken or defective. Please contact the store immediately.
- 2. This product is for home use only and not intended for commercial establishments.



ASSEMBLY TIME

14 MINUTES

### **PARTS IDENTIFICATION**

Α	ТОР	1PC
В	LEG	4PCS
С	LEAF	1PC

## **HARDWARE IDENTIFICATION**

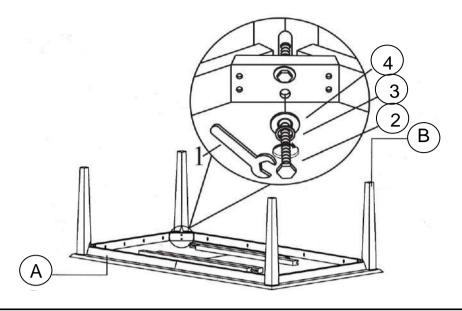
1	WRENCH (13mm - RBW)	$\approx$	1PC
2	HEX BOLT (M8 x 60mm- SR)		8PCS
3	LOCK WASHER (M8 - RBW)		8PCS
4	FLAT WASHER (M8 - RBW)		8PCS

# ITEM:101561

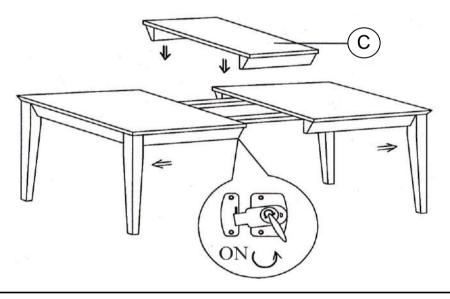


#### **ASSEMBLY INSTRUCTIONS**


STEP 1



## STEP 2



# STEP 3 COMPLETE

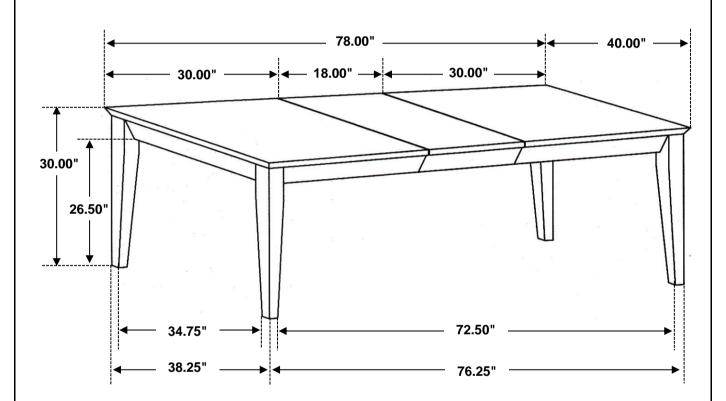


PAGE 3 OF 3

COASTERFURNITURE.COM

# ITEM:101561





Note: Dimension tolerance ±5%