

ASSEMBLY INSTRUCTIONS COASTER FINE FURNITURE



Fine Furniture for every stage of life

107041 Dining Table

REVISION 0 : 01/14/2016 REVISION 1 : 07/25/2019

PAGE 1 OF 3

COASTERFURNITURE.COM

ITEM: 107041

ASSEMBLY INSTRUCTIONS



ASSEMBLY TIPS:

- 1. Remove hardware from box and sort by size.
- 2. Please check to see that all hardware and parts are present prior to start of assembly.
- 3. Please follow attached instructions in the same sequence as numbered to assure fast & easy assembly.



WARNING!

- 1. Don't attempt to repair or modify parts that are broken or defective. Please contact the store immediately.
- 2. This product is for home use only and not intended for commercial establishments.



ASSEMBLY TIME

10 MINUTES

PARTS IDENTIFICATION

A TOP 1PC

B LEG 4PCS

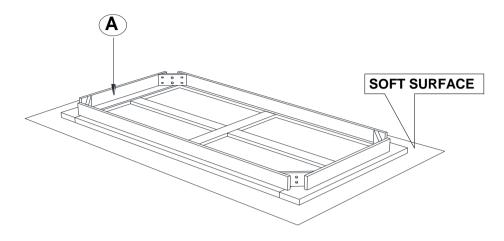
HARDWARE IDENTIFICATION

1	BOLT (M8 x 70mm - BLK)	()— <i>ээээээ</i> э	8PCS
2	LOCK WASHER (M8 - BLK)		8PCS
3	FLAT WASHER (M8 - BLK)		8PCS
4	ALLEN WRENCH (M5 x 60MM- BLK)		1PC

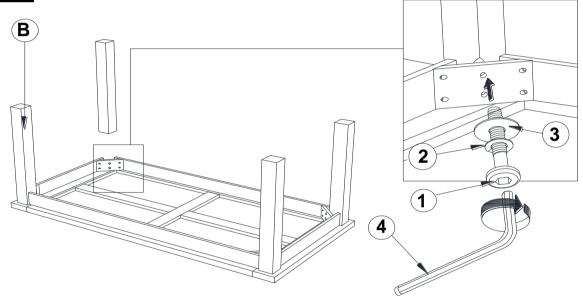
ITEM: 107041



ASSEMBLY INSTRUCTIONS STEP 1



STEP 2



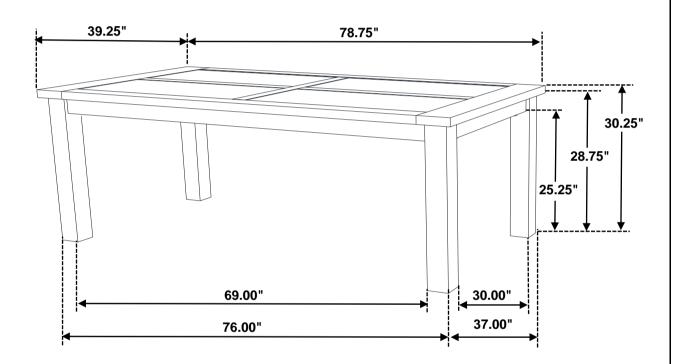
STEP 3 COMPLETE





ITEM:107041





Note: Dimension tolerance ± 5%

COASTERFURNITURE.COM