

ASSEMBLY INSTRUCTIONS COASTER FINE FURNITURE



Fine Furniture for every stage of life

703738 COFFEE TABLE

REVISION 0: 09/11/2017 REVISION 1: 08/16/2019

PAGE 1 OF 4

COASTERFURNITURE.COM

ITEM:703738 **ASSEMBLY INSTRUCTIONS**



ASSEMBLY TIPS:

- 1. Remove hardware from box and sort by size.
- 2. Please check to see that all hardware and parts are present prior to start of assembly.
- 3. Please follow attached instructions in the same sequence as numbered to assure fast & easy assembly.



WARNING!

BOLT

- 1. Don't attempt to repair or modify parts that are broken or defective. Please contact the store immediately.
- 2. This product is for home use only and not intended for commercial establishments.



|ASSEMBLY TIME| |70 MINUTES|

PARTS IDENTIFICATION

TOP GLASS 1PC SIDE FRAME В 2PCS **TOP CROSSBAR** C 2PCS **BOTTOM CROSSBAR** D 1PC

HARDWARE IDENTIFICATION

CAP

1	(1/4" x 15mm SR)	8PCS	3	(30 x 30mm)	4PCS
2	SUCTION CUP (9mm)	6PCS	4	ALLEN WRENCH (4mm)	1PC

8PCS

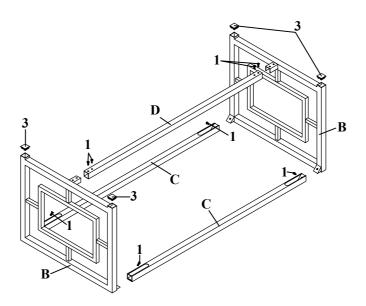
4PCS

ITEM:703738 ASSEMBLY INSTRUCTIONS

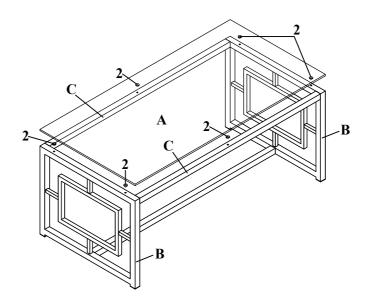


STEP 1

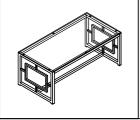
Do not tighten until each step is completed or instructed.



STEP 2



COMPLETE





ITEM:703738 ASSEMBLY INSTRUCTIONS



Product Size: 1200 X 603 X 483 H (MM)

Product Size : 47 $\frac{1}{4}$ " X 23 $\frac{3}{4}$ " X 19"

