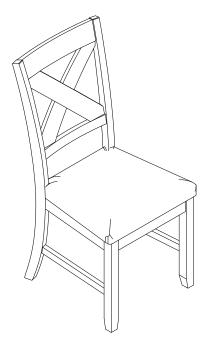




POLLIE DINING SIDE CHAIR



RS-2023-C79/ 267679



PART LIST		
#1		Chair Back
#2		Seat X1
#3		Front Leg (left&right)
#4		Leg Stretcher (left&right)

Important safety instructions:

- * Please read carefully all instructions before assembling.
- * For your safety and ease, assembly by two or more adults is recommended.
- * Do not tighten any bolts until all bolts have been started.

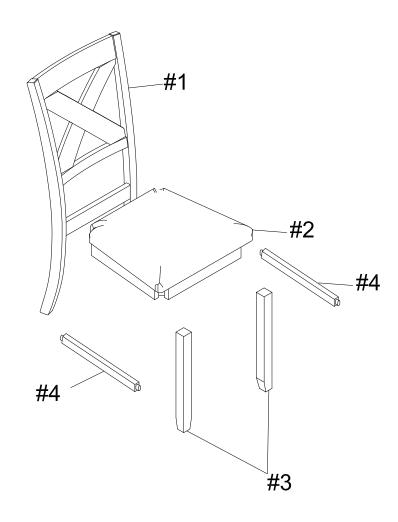
Pre-assembly:

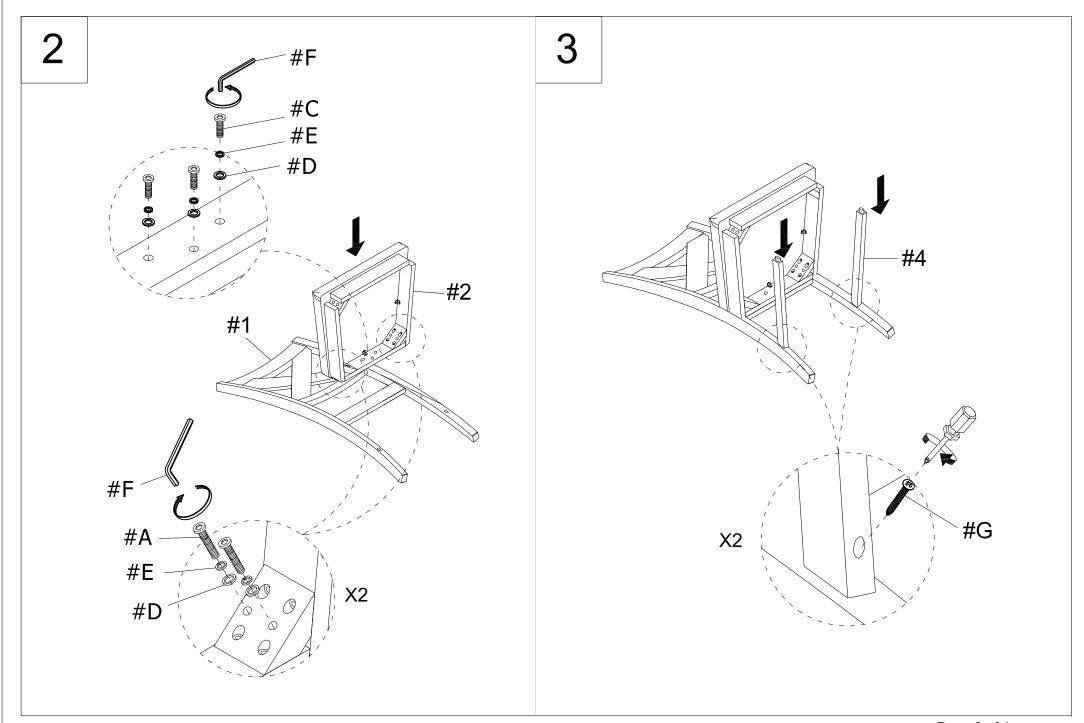
- * Do not discard any content until assembly completed to avoid accidentally discarding small parts or hardware.
- * Take out all parts and hardware from box.

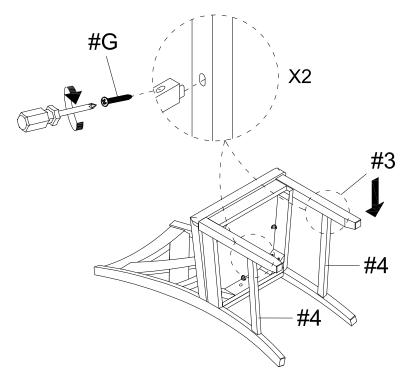
CAUTION: Failure to follow these instructions may cause the bolts to misalign during assembly

HARDWARE		
#A		Blot Ø ⁵ / ₁₆ "x76mm
#B		Blot Ø ⁵ / ₁₆ "x60mm
#C		Blot \mathcal{Q}_{16}^{5} "x38mm
#D		Flat Washer Ø ⁵ " X11
#E		Spring Washer Ø ⁵ / ₁₆ "
#F		Allen Key Ø5mm
#G		Wood Screw #8*45mm

X4







IMPORTANT: PRESS DOWN the Front legs (#3) when securing with side Stretchers (#4) using screws provided (#G) to avoid the gap between legs and stretchers.

