## **OWNER'S MANUAL**

GABLES EXTENSION DINING TABLE LIVING SPACES SKU: 246108 VENDOR ITEM NO.: 8EJ860

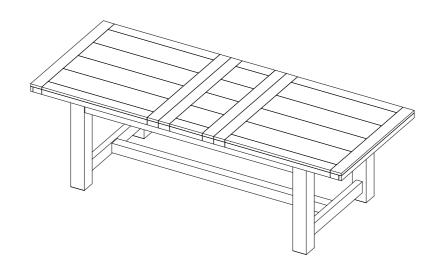


Scan QR code to view assembly video

## **ASSEMBLY PARTS LIST**

| SKU#      | IMAGE | DESCRIPTION         | QUANTITY | HARDWARE KIT PACKED IN BOX<br>SKU: 8EZZ60HW |       |                                 |          |
|-----------|-------|---------------------|----------|---|-------|---------------------------------|----------|
|           |       |                     |          | SKU#  | IMAGE | DESCRIPTION                     | QUANTITY |
| 246108-1  |       | TABLE TOP           | 1        | 8EZZ60HW-1                                  | 0     | ALLEN BOLT<br>(5/16" x 60mm)    | 8        |
| 8EJ860EL  |       | EXTENSION LEAF      | 1        | 8EZZ60HW-2                                  | 0     | FLAT WASHER<br>(5/16")          | 8        |
|           |       |                     |          | 8EZZ60HW-3                                  | 7     | LOCK WASHER<br>(5/16")          | 14       |
| 8EJ860LLC |       | LEFT LEG C          | 2        | 8EZZ60HW-4                                  |       | ALL THREAD BOLT<br>(5/16"x80mm) | 6        |
| 8EJ860LRD | (i)   | RIGHT LEG D         | 2        | 8EZZ60HW-5                                  |       | HEX NUT (5/16")                 | 6        |
| 8EJ860SS  |       | SIDE STRETCHER      | 2        | 8EZZ60HW-6                                  | n     | ARC WASHER                      | 6        |
|           |       |                     |          | 8EZZ60HW-7                                  |       | SPANNER                         | 1        |
| 8EJ860SL  |       | MIDDLE<br>STRETCHER | 1        | 8EZZ60HW-8                                  |       | ALLEN KEY                       | 1        |

### FULLY ASSEMBLED



## PRE-ASSEMBLED PARTS LIST

| SKU#     | IMAGE | DESCRIPTION   | SKU#     | IMAGE | DESCRIPTION |
|----------|-------|---------------|----------|-------|-------------|
| 8EJ860LL |       | LOCKING LATCH | 8EZZ60LV |       | LEG LEVELER |

## **OWNER'S MANUAL**

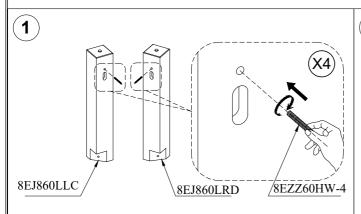
GABLES EXTENSION DINING TABLE LIVING SPACES SKU: 246108 VENDOR ITEM NO.: 8EJ860

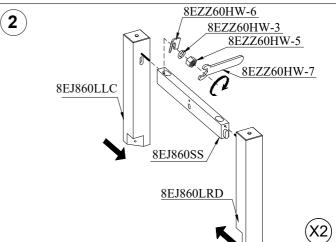


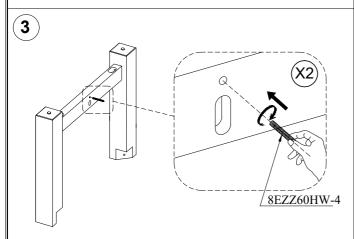
Scan QR code to view assembly video

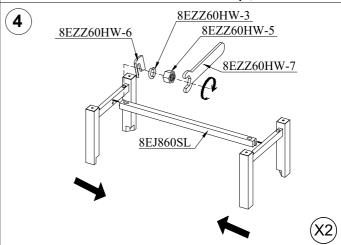
### **ASSEMBLY INSTRUCTIONS**

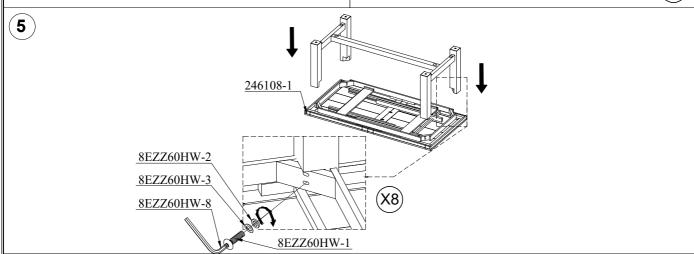












## **OWNER'S MANUAL**

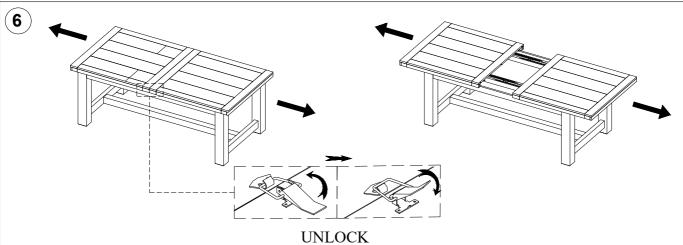
GABLES EXTENSION DINING TABLE LIVING SPACES SKU: 246108 VENDOR ITEM NO.: 8EJ860



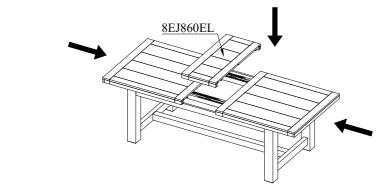
Scan QR code to view assembly video

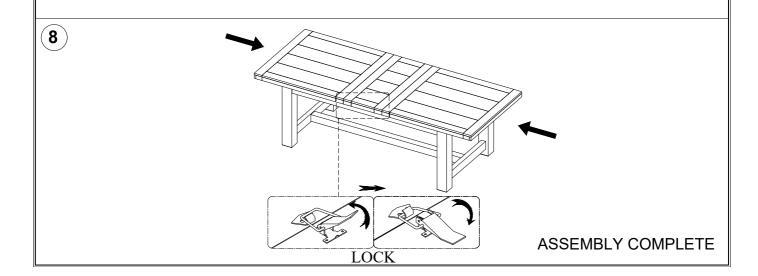
### **ASSEMBLY INSTRUCTIONS**











### **OWNER'S MANUAL**

GABLES EXTENSION DINING TABLE LIVING SPACES SKU: 246108 VENDOR ITEM NO.: 8EJ860



Scan QR code to view assembly video



#### **WARNING:**

- Maximum distributed load capacity: 414 lbs.
- Sitting, standing or jumping on this product may result in damage or injury.

#### **ROUTINE MAINTENANCE:**

Periodically check all fittings and tighten if necessary, as they can loosen over time. If uneven, the table can be leveled by adjusting the levelers under the legs/base.

#### **CARE AND CLEANING:**

#### SOLID WOOD FURNITURE

Congratulations on purchasing this handcrafted solid wood furniture product. Please keep in mind that wood is sensitive to changes in humidity. As the weather changes so does the relative humidity in your home and the moisture content of your solid wood furniture. We have taken every precaution to stabilize the lumber used to build this product. Still, you may observe plank movement or small cracks as the seasons change, particularly during the first 6-12 months of ownership. This is normal for solid wood furniture and will not affect the performance or longevity of this product.

Dust frequently with a clean, damp, lint-free cloth. Frequent dusting will remove abrasive build-up which can damage a finish over time. Avoid using oily polishes or waxes. Avoid exposing your furniture to strong sunlight. Prolonged exposure to direct sunlight can fade the finish of your furniture. Do not expose your furniture to any liquids. Never allow water to sit on your furniture. Do not place hot items on top of surface, always use a mat or other protector. Alcohol, nail polish and perfume are also dangerous, as they can dissolve the furniture finish on contact and may require professional repairs.