# LIVING SPACES

## **OWNER'S MANUAL**

JAXON GREY CONSOLE TABLE LIVING SPACES SKU: 218100 VENDOR ITEM NO.: 8IU623



Scan QR code to view assembly video

### **ASSEMBLY PARTS LIST**

SKU#	IMAGE	DESCRIPTION	QUANTITY	HARDWARE KIT PACKED IN BOX SKU: 8IZZ23HW			
				SKU#	IMAGE	DESCRIPTION	QUANTITY
218100-1		ТОР	1	8IZZ23HW-1	<b>()</b>	ALLEN BOLT (8X50MM)	10
218100-2		LEFT LEG	1	8IZZ23HW-2	٩	LOCK WASHER (M9)	10
218100-3		RIGHT LEG	1	8IZZ23HW-3	0	FLAT WASHER (M9)	10
218100-4		UPPER SHELF	1	8IZZ23HW-4		ALLEN KEY	1
218100-5		LOWER SHELF	1	RPZZCPTRDQP		TIPPING RESTRAINT	1

#### **FULLY ASSEMBLED**



### PRE-ASSEMBLED PARTS LIST

SKU#	IMAGE	DESCRIPTION	SKU#	IMAGE	DESCRIPTION
8IZZ23DG		DRAWER GLIDE SET	7YZZCPHLS		HANDLE
7YZZCPBTS		DECORATIVE NUT & BOLT	8IZZ21FC	6	FOOT CAP

## LIVING SPACES

## **OWNER'S MANUAL**

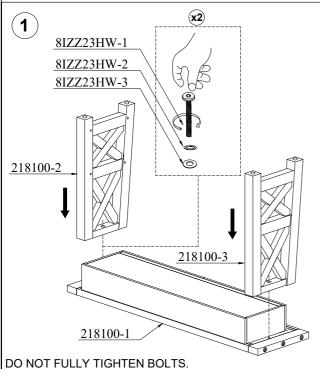
JAXON GREY CONSOLE TABLE LIVING SPACES SKU: 218100 VENDOR ITEM NO.: 8IU623

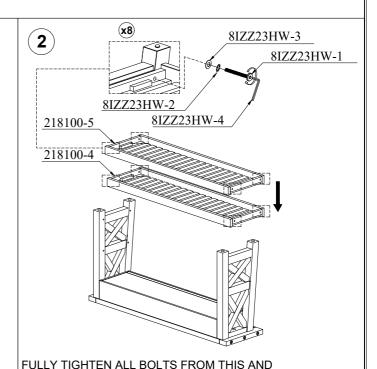


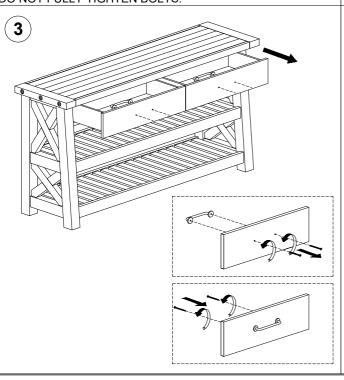
Scan QR code to view assembly video

#### **ASSEMBLY INSTRUCTIONS**











## LIVING SPACES

#### **OWNER'S MANUAL**

JAXON GREY CONSOLE TABLE LIVING SPACES SKU: 218100 VENDOR ITEM NO.: 8IU623



Scan QR code to view assembly video



#### **WARNING:**

- Maximum distributed load capacity: 234 lbs.
- Sitting, standing or jumping on this product may result in damage or injury.
- Injuries and damage can occur from furniture tip over if product is not properly anchored to the wall. Use the Furniture Tipping Restraint provided with the product. If the Furniture Tipping Restraint kit is not in the box, please contact our customer service department in order to obtain another kit before using the furniture.

#### **ROUTINE MAINTENANCE:**

Periodically check all fittings and tighten if necessary, as they can loosen over time.

#### **CARE AND CLEANING:**

SOLID WOOD FURNITURE

Congratulations on purchasing this handcrafted solid wood furniture product. Please keep in mind that wood is sensitive to changes in humidity. As the weather changes so does the relative humidity in your home and the moisture content of your solid wood furniture. We have taken every precaution to stabilize the lumber used to build this product. Still, you may observe plank movement or small cracks as the seasons change, particularly during the first 6-12 months of ownership. This is normal for solid wood furniture and will not affect the performance or longevity of this product.

Dust frequently with a clean, damp, lint-free cloth. Frequent dusting will remove abrasive build-up which can damage a finish over time. Avoid using oily polishes or waxes. Avoid exposing your furniture to strong sunlight. Prolonged exposure to direct sunlight can fade the finish of your furniture. Do not expose your furniture to any liquids. Never allow water to sit on your furniture. Do not place hot items on top of surface, always use a mat or other protector. Alcohol, nail polish and perfume are also dangerous, as they can dissolve the furniture finish on contact and may require professional repairs.