

### BDAVEHBPT MADISON WHITE TW HEADBOARD PANEL BED

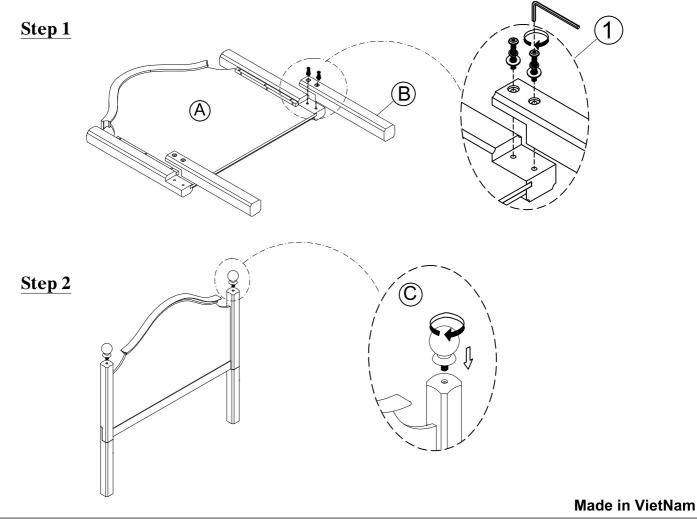
Thank you for purchasing this quality product. Be sure to check all packing materials carefully for small parts, which may have come loose inside the carton during shipment. Identify and count all parts and compare with the HARDWARE LIST below.

Caution : Please read instructions thoroughly before unpacking assembly parts.

- 1. We recommend that you should assemble this product with the assistance of another person; this will make assembly easier, and will help to eliminate damage to the product or injury to persons during assembly.
- 2. Please do not over tighten screws or bolts until the assembly is completed.
- 3. Please put all parts on a non abrasive floor before assembly, and follow the assembly steps to assemble your newly purchased product correctly and efficiently.

NO.	PARTS LIST		Q'TY
A		Headboard	1
В	A A A A A A A A A A A A A A A A A A A	Post Legs	2
с	Q	Finials	2

	NO.	HARDWARE LIST		Q'TY
1	1	9 <b>-99</b> -	Ø5/16" x 50 Flat washer Ø9" x Ø19 x 1.5 Spring washer Ø9" x Ø13 x 1.5	4
			Allen wrench 4mm	1



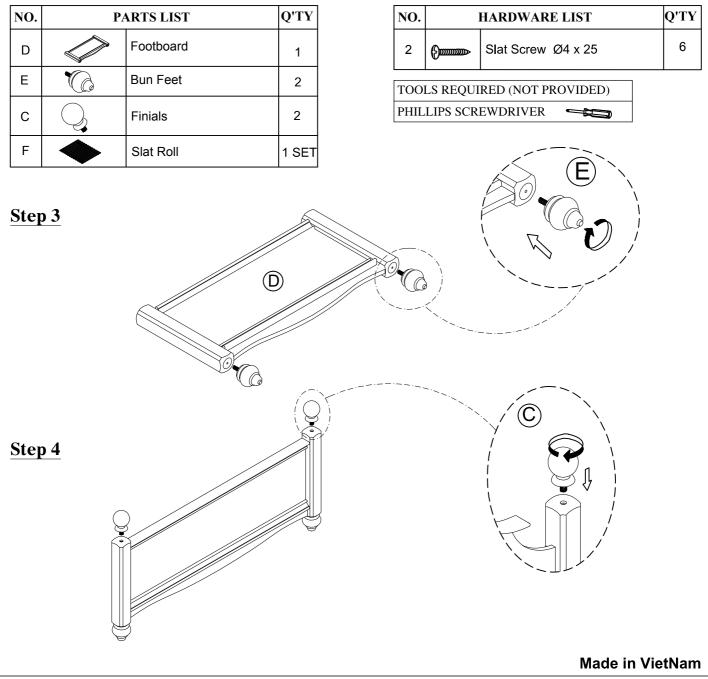


### BDAVEFBPT MADISON WHITE TW FOOTBOARD PANEL BED

Thank you for purchasing this quality product. Be sure to check all packing materials carefully for small parts, which may have come loose inside the carton during shipment. Identify and count all parts and compare with the HARDWARE LIST below.

Caution : Please read instructions thoroughly before unpacking assembly parts.

- 1. We recommend that you should assemble this product with the assistance of another person; this will make assembly easier, and will help to eliminate damage to the product or injury to persons during assembly.
- 2. Please do not over tighten screws or bolts until the assembly is completed.
- 3. Please put all parts on a non abrasive floor before assembly, and follow the assembly steps to assemble your newly purchased product correctly and efficiently.



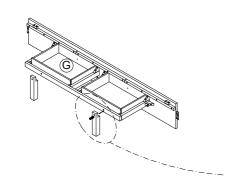


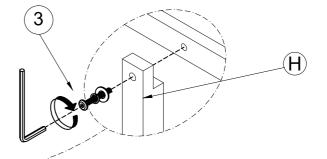
BDAVEHBPT MADISON WHITE TW HEADBOARD PANEL BED BDAVEFBPT MADISON WHITE TW FOOTBOARD PANEL BED BDAVERSSFT MADISON WHITE TW/FL SINGLE RAIL STR BDAVERSFT MADISON WHITE TW/FL SINGLE RAIL PNL

NO.	PARTS LIST		Q'TY
G		Storage Rail	1
н	A Contraction of the second se	Support Legs	2

NO.	HARDWARE LIST		Q'TY
3	9 <b>-99</b> -	Ø5/16" x 40 Flat washer Ø9" x Ø19 x 1.5 Spring washer Ø9" x Ø13 x 1.5	2
		Allen wrench 4mm	1

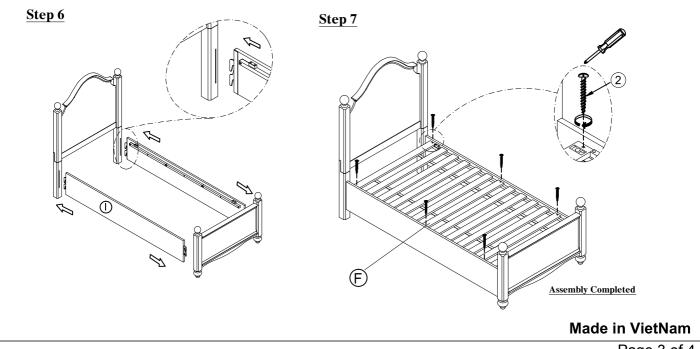
### Step 5 ( For Option 2 and 3 Only)





NO.	PARTS LIST		Q'TY
I	$\square$	Single Rails	2

### **OPTION 1**

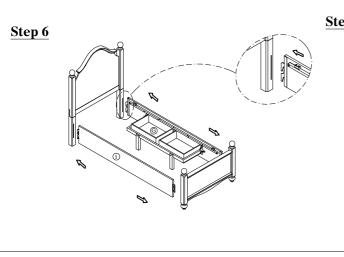


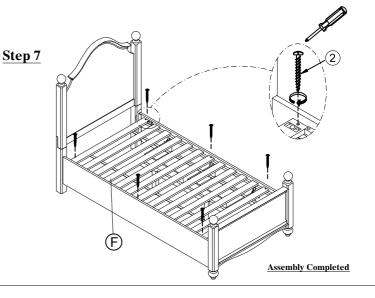


BDAVEHBPT MADISON WHITE TW HEADBOARD PANEL BED BDAVEFBPT MADISON WHITE TW FOOTBOARD PANEL BED BDAVERSSFT MADISON WHITE TW/FL SINGLE RAIL STR BDAVERSFT MADISON WHITE TW/FL SINGLE RAIL PNL

NO.	PARTS LIST		Q'TY
G		Storage Rail	1
I		Single Rail	1

#### **OPTION 2**





NO.	PARTS LIST		Q'TY
G		Storage Rails	2

#### **OPTION 3**

